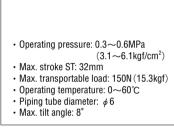
# SCRAP REMOVERS

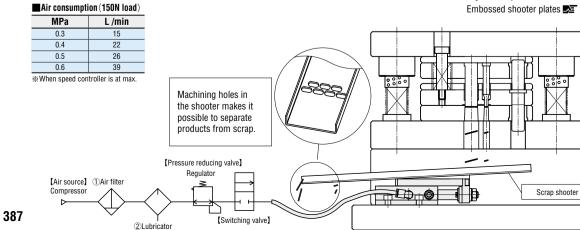


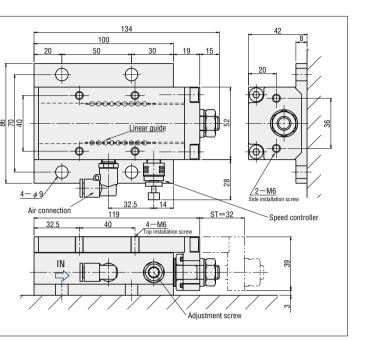




# Features

- Simply by connecting air piping, this unit will use vibration to transport scrap.
- · Unlike belt conveyors, there is no need to be concerned about AC power and belt breakage.
- Unlike air cylinders, solenoid valves and other wiring are unnecessary. Because a ball-type linear guide is used, the system is highly resistant to eccentric loads and provides smooth motion.



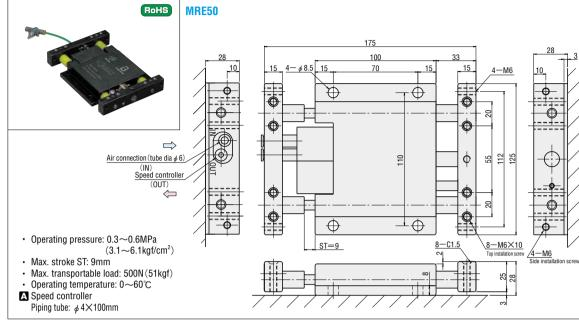


### How to use

- When compressed air (0.3 ~0.6MPa) is connected to the scrap remover air coupling, the table begins vibrating. Use a tube with outer diameter 6 mm and inner diameter 4mm
- Adjust the speed controller screw and fasten the nut at the position of the correct speed.
- To facilitate scrap transport, either change the inclination of the scrap shooter or incline the scrap remover by inserting a plate or washer between the scrap remover and anchoring base.
- To install the scrap shooter, either use flathead screws and install from the top or install an L angle into the side tap hole and weld the scrap shooter into place
- · If the amount of oil dripping onto the scrap shooter is large, install an embossed shooter plate (P.940).
- If the weight of the scrap is large, ensure that the scrap is distributed uniformly on the scrap shooter.

# Precautions

· If the scrap shooter is not installed so that it is even to the left and right, and one side is longer than the other, a high bending moment may be generated, resulting in duller vibration. In this case, take supplementary steps such as installing rollers onto the scrap shooter. • Pass the air used through (1) an air filter and (2) a lubricator. Dust and other substances in the air may cause operation failures. Embossed shooter plates **P.1108** 





# Features

- The MRE50 mechanism varies the reciprocation speed in order to transport the scrap. Therefore it is possible to transport the scrap to a higher location (max. 2°).
- The air consumption is 1/2 or less than MREE.

7

9

11

13

Compressor

- · Because the speed controller can be installed on the exterior, speed control can be easily performed even in a narrow space.
- · Unlike belt conveyors, there is no need to be concerned about
- AC power and belt breakage.
- · Unlike air cylinders, solenoid valves and other wiring are unnecessary. · Because a linear bushing guide system is used, the system is highly resistant to eccentric loads and provides smooth motion.

### Air consumption (250N load)

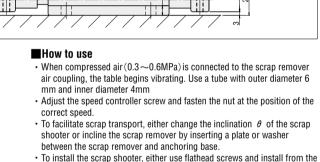
MPa

0.3

0.4

0.5

0.6

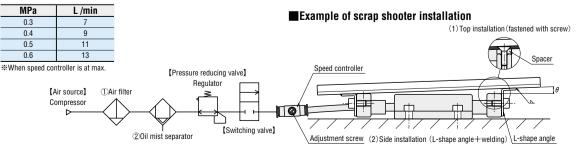


- top or install an L angle into the side tap hole and weld the scrap shooter into place
- If the amount of oil dripping onto the scrap shooter is large, install an embossed shooter plate (P.940).
- If the weight of the scrap is large, ensure that the scrap is distributed uniformly on the scrap shooter.

## Precautions

- If the scrap shooter is not installed so that it is even to the left and right, and one side is longer than the other, a high bending moment may be generated, resulting in duller vibration. In this case, take supplementary steps such as installing rollers onto the scrap shooter.
- Pass the air used through (1) an air filter and (2) an oil mist separator. Dust and other substances in the air may cause operation failures.

Embossed shooter plates **EVE P.1108** 



BUTTON DIES